# Apply an Exemption from an assessment to a student

Version number 1.1 | Updated July 2024

#### **Contents**

Introduction	1
Method	1

### **Introduction**

**Exemptions** can be used on Brightspace for students that have a legitimate, approved reason for not submitting an assessment, to differentiate from a blank grade due to failure to submit, or a failed assessment.

If you are using a <u>Calculated Grade Item to combine sub-</u> <u>component grades</u>, an exempted item is excluded from the calculated score.

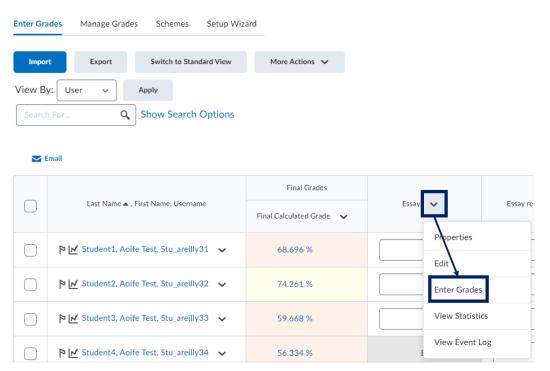
### **Method**

- 1)Go to Assessment in the module toolbar and then select Grades from the dropdown menu.
- 2)This will open a new page displaying all the graded assignments and class list; navigate to the column with the assignment you wish to apply the exemption(s) to and select the downwards arrow and then Enter Grades from the dropdown menu.



# Apply an Exemption from an assessment to a student

Version number 1.1 | Updated July 2024

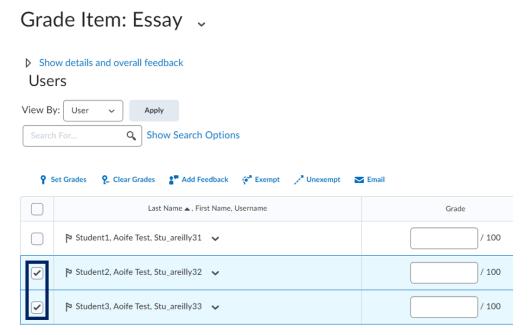


3) This will open another new page with information on just this assignment; locate the name(s) of the student(s) you wish to apply the exemption to and check the box next to their name, which will highlight them.



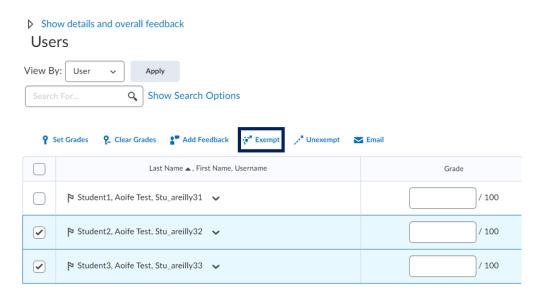
# Apply an Exemption from an assessment to a student

Version number 1.1 | Updated July 2024



**4)**From the toolbar above the class list, you then select **Exempt** to apply an exemption to the selected student(s).

Grade Item: Essay 🗸



You can reverse this process if necessary by selecting the student's name again and then **Unexempt**.